

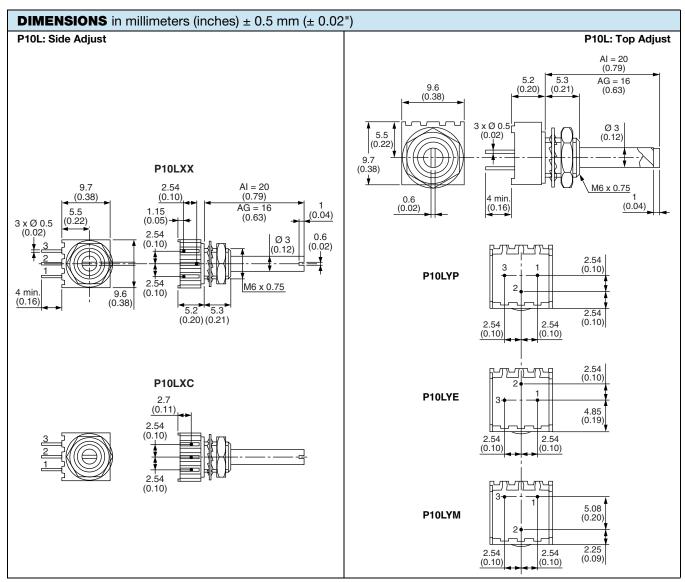
Long Life Potentiometer - 500 000 Cycles Miniature - Cermet - Fully Sealed



QUICK REFERENCE DATA			
Multiple module	No		
Switch module	n/a		
Detent module	n/a		
Special electrical laws	No, only A: linear		
Sealing level	IP 67		
Lifespan	500K cycles		

FEATURES

- 500 000 cycles
- · Cermet element
- Low temperature coefficient (± 150 ppm/°C typical)
- Plastic housing and shaft
- Compact (3/8" square)
- · Fully sealed
- Test according to CECC 41000 or IEC 60393-1
- Material categorization: for definitions of compliance please see www.vishav.com/doc?99912



Revision: 04-Jul-17 Document Number: 51057



Vishay Sfernice

ELECTRICAL SPECIFICATIONS				
Resistive element		Cermet		
Electrical travel		250° ± 15°		
Standard resistance values		1 kΩ - 5 kΩ - 10 kΩ -	- 50 kΩ	
Tolerance		20 % - 10 % on request		
	Linear			
Taper	OUTPUT VOLTAGE RATIO (%)			
Circuit diagram		$ \begin{array}{c} \overset{a}{\bigcirc} & & & \overset{c}{\bigcirc} \\ \overset{(1)}{\downarrow} & \overset{b}{\bigcirc} & \rightarrow & cw \\ (2) & & & & & & \\ \end{array} $		
Power rating	0.1 W at 70 °C	0.1 0.1 0 20 40 60 70 80 100 120 140 AMBIENT TEMPERATURE IN °C		
Standard resistance element data	Resistance Value (kΩ) 1	Max. Power at 70 °C (W) 0.1	Max. Working Voltage (V) 10 22.3	
	10 50	0.1	31.6 70.7	
Temperature coefficient (typical)		± 150 ppm/°C		
Limiting element voltage		75 V		
End resistance (typical)		1 Ω		
		1000 V		
Dielectric strength (RMS)		1000 V		
Dielectric strength (RMS) Insulation resistance (300 V _{DC})		1000 V 10 ⁶ MΩ		



www.vishay.com

Vishay Sfernice

MECHANICAL SPECIFICATIONS				
Mechanical travel	29	0° ± 5		
Operating torque (typical)	2 Ncm max.	2.83 ozinch max.		
End stop torque	7 Ncm max.	9.9 ozinch max.		
Tightening torque of mounting nut	25 Ncm max.	2.2 lb-inch max.		
Unit weight	1 g	3.5 10 ⁻² oz.		
Terminals	e3: I	Pure Sn		

ENVIRONMENTAL SPECIFICATIONS			
Temperature range	-40 °C to +100 °C		
Climatic category	40/100/56		
Sealing	Fully sealed - container IP67		

MARKING

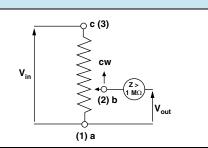
- Vishay trademark
- Model
- Ohmic value code
- Tolerance code
- Manufacturing date code
- Marking of terminals 3

APPLICATION NOTE

The potentiometer shall be used in voltage divider with an impedance load at least 100 times higher than the total potentiometer nominal resistance value.

Advised load impedance:

1 $M\Omega$ min. for resistance range of 1k Ω to 50 k Ω



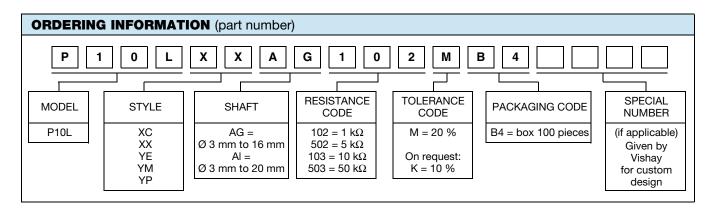
PERFORMANCE					
TECTO	001171710110	TYPICAL VALUES AND DRIFTS			
TESTS	CONDITIONS	$\Delta R_{T}/R_{T}$ (%)	$\Delta R_{1-2}/R_{1-2}$ (%)	OTHER	
Electrical endurance	1000 h at rated power 90'/30' - ambient temp. 70 °C	± 20 %	± 20 %	-	
Climatic sequence	Phase A dry heat 100 °C Phase B damp heat Phase C cold -40 °C Phase D damp heat 5 cycles	± 1 %	± 2 %	-	
Damp heat, steady state	56 days 40 °C 93 % HR	± 1 %	± 2 %	Insulation resistance: $> 10^4 \text{M}\Omega$	
Change of temperature	5 cycles -40 °C at 100 °C	± 1 %	± 2 %	-	
Mechanical endurance	500 000 cycles at rated power Turn angle: ± 50° Temperature: 20 °C	± 20 %	-	Independent linearity: ± 20 %	
Shock	50 g's at 11 ms 3 successive shocks in 3 directions	± 0.5 %	± 1 %	-	
Vibration	10 Hz to 55 Hz 0.75 mm or 10 <i>g</i> 's during 6 h	± 0.5 %	± 1 %	-	

Note

• Nothing stated herein shall be construed as a guarantee of quality or durability

www.vishay.com

Vishay Sfernice



PART NUMBER DESCRIPTION (for information only)							
P10L	XX	AG	1K	20 %	_	BO100	е3
MODEL	STYLE	SHAFT	VALUE	TOLERANCE	SPECIAL	PACKAGING	LEAD (Pb)-FREE

RELATED DOCUMENTS			
APPLICATION NOTES			
Potentiometers and Trimmers	www.vishay.com/doc?51001		
Guidelines for Vishay Sfernice Resistive and Inductive Components	www.vishay.com/doc?52029		



Legal Disclaimer Notice

Vishay

Disclaimer

ALL PRODUCT, PRODUCT SPECIFICATIONS AND DATA ARE SUBJECT TO CHANGE WITHOUT NOTICE TO IMPROVE RELIABILITY, FUNCTION OR DESIGN OR OTHERWISE.

Vishay Intertechnology, Inc., its affiliates, agents, and employees, and all persons acting on its or their behalf (collectively, "Vishay"), disclaim any and all liability for any errors, inaccuracies or incompleteness contained in any datasheet or in any other disclosure relating to any product.

Vishay makes no warranty, representation or guarantee regarding the suitability of the products for any particular purpose or the continuing production of any product. To the maximum extent permitted by applicable law, Vishay disclaims (i) any and all liability arising out of the application or use of any product, (ii) any and all liability, including without limitation special, consequential or incidental damages, and (iii) any and all implied warranties, including warranties of fitness for particular purpose, non-infringement and merchantability.

Statements regarding the suitability of products for certain types of applications are based on Vishay's knowledge of typical requirements that are often placed on Vishay products in generic applications. Such statements are not binding statements about the suitability of products for a particular application. It is the customer's responsibility to validate that a particular product with the properties described in the product specification is suitable for use in a particular application. Parameters provided in datasheets and / or specifications may vary in different applications and performance may vary over time. All operating parameters, including typical parameters, must be validated for each customer application by the customer's technical experts. Product specifications do not expand or otherwise modify Vishay's terms and conditions of purchase, including but not limited to the warranty expressed therein.

Except as expressly indicated in writing, Vishay products are not designed for use in medical, life-saving, or life-sustaining applications or for any other application in which the failure of the Vishay product could result in personal injury or death. Customers using or selling Vishay products not expressly indicated for use in such applications do so at their own risk. Please contact authorized Vishay personnel to obtain written terms and conditions regarding products designed for such applications.

No license, express or implied, by estoppel or otherwise, to any intellectual property rights is granted by this document or by any conduct of Vishay. Product names and markings noted herein may be trademarks of their respective owners.